Ultrasonic Fuel Flow Meter

FIA homologated



FLOW MEASUREMENT

Accuracy	52% of meters are within \pm 0.1% accuracy of reading 92% of meters are within \pm 0.25% accuracy of reading
Measurement Range	+/- 8000ml/min
Flow Measurement Rate	1kHz internal measurement rate
	CAN outputs at 100Hz, With filtering (1)
Flow Pressure Loss	ISOPAR C: 5kPa@2000ml/min, 16kPa@4000ml/min. LM24 Diesel: 75kPa@8000ml/min. All at 25°C

TEMPERATURE MEASUREMENT

Measurement Type	2 x PT-1000 immersed sensors at fuel inlet
	and outlet

ELECTRICAL

Supply Voltage	4.75VDC – 22.0VDC
Supply Current	<100 mA @12-17VDC <180mA @4.75-5.5VDC
Supply Voltage Protection	Reverse polarity -38V Over voltage 58V No surge clamping

CONNECTION

Pin	Function	Connector Pin Numbers
1	Supply (+)	
2	CAN High 1 (CANH1)	5
3	CAN Low 1 (CANL1)	(3)
4	Do not connect	
5	Do not connect	
6	RS-485 (A)	9.
7	RS-485 (B)	
8	CAN ID select resistor	(8)
9	Ground (-)	ASDD006-09-PD-FI-952K

CONFIGURATION INTERFACE

Interface Type	RS-485 Half-Duplex (2-Wire) with
	networking. Encrypted. No termination.

ENVIRONMENTAL

Storage Temperature	-40°C to +85°C
Operating Temperature	-20°C to +85°C (2)
Environmental Protection	IP68, 300kPa for 2 hours in water (excluding electrical connector) (3) (4)
EMC	Not rated
External Pressure Rating	300kPa (excluding connector) (3)
Intrinsic Safety Rating	None. Not IS rated by design.



CAN COMMUNICATIONS

Design Standard	ISO 11898-2 (High Speed Applications)
Message Format	2.0A (11 bit identifier)
Baud Rate	1Mbit/sec
Base Message ID	0x190 to 0x193
'Multiple Fit' Message IDs (5)	0x190 to 0x193 22k 0x194 to 0x197 5k6 0x198 to 0x19B 1k8 (6)
CAN Termination	None

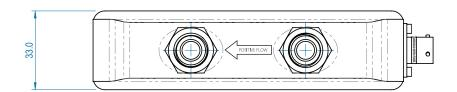
MECHANICAL

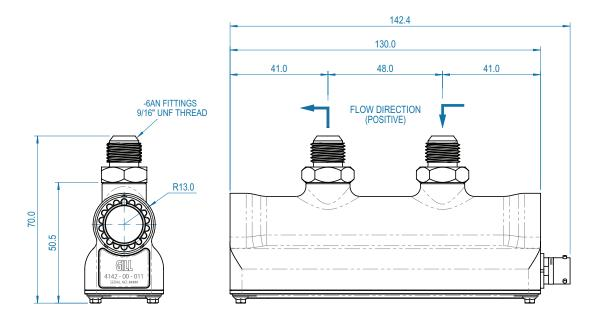
Mass	240g dry
Fuel Volume	11ml
Wetted Materials (7)	Aluminium alloy anodised to ISO 10074 & ISO 7599 PTFE, PEEK, Seal elastomer
Seal Elastomer	FPM Viton A
Meter Connector	Deutsch ASDD006-09-PD-FI-952K
Mating Connector	Deutsch ASDD606-09-SD-FI-952K
Fuel Compatibility	Petroleum, Diesel, Bio Fuels, Race Fuels (LM24 Petroleum, LM24 Diesel, F1 Petroleum Blends)
Fuel Pressure	50kPa to 2000kPa operating, 6000kPa survival (8)

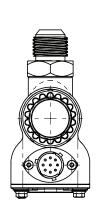
- (1) Output availability is subject to calibration procedure.
- (2) Limited by some electronic part ratings. All internal materials in contact with fuel are rated at 110 $^{\circ}\text{C}.$
- (3) See manufacture's specification for electrical connector rating.
- (4) Design Standard.
- (5) "Multiple Fit" is a congigurable feature which allows meters to be dynamically allocated a CAN base ID through the use of different resistor values across Pin 8 and 9.
- (6) Resistor: maximum 3V applied, typically fitted within the mating connector.
- (7) Internal materials in flow path excluding fuel connector/union.
- (8) Cavitation and entrained gas can cause meter damage and spurious measurement results, this must be avoided by appropriate system design and flow meter operation.

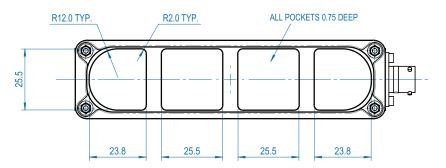
Specifications are subject to change without notice.

Part Number: 4142-00-011













Saltmarsh Park, 67 Gosport Street Lymington, Hampshire SO41 9EG, UK

Tel: +44 (0) 1590 613 400 Fax: +44 (0) 1590 613 401 info@gillsensors.com



www.gillsensors.com

Issue 3

Copyright © Gill Motorsport Systems Limited 2014